

We are pleased to present to your attention our latest product. Professional Series Linear Lights. Suitable for any kind of application, especially for long lighting lines.

The system contains two main elements: 1. *Master 50W* - primary element.



2. Follow 50W - secondary element.



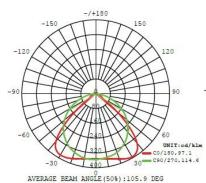


Light distributions

90°

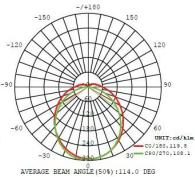
120°

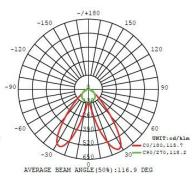
Double Asymmetric



PF:

>0.9





4000K Daywhite 160⁺⁺ **HIGH LUMENS**

Model		Description		90°	120°	Double Asymmetric	
VT-4551D		MASTER		SKU 1360	SKU 1361	SKU 1362	
VT-4550D		FOLLOW		SKU 1363	SKU 1364	SKU 1365	
	Sensor Co	ompatible:	Yes		Color of Fixture	e: White	
	Voltage/F	requency:	AC:180-	240V	Body Type:	Steel	
	Luminous Flux:		8000lm		Dimension:	1500mm	
	LED Type:		SMD		ON/OFF Time:	>15000 Times	
	CRI:		>80		Life Span:	50000 Hours	






FOLLOW

MASTER

Connection terminal block



Package Contents

